Responding to Violent Intruders A Life Skill



John Baker, CPP

John Baker, CPP
Chief, LLIU13 Police Department
Safety and Security Manager LLIU13
CPTED Specialist

johnr_baker@iu13.org

717.606.1629 Safetysolutions4schools.com

"We don't have to scare kids in order to teach them life saving skills"

Stop.



Drop.



Roll.





Why this Training for our school?

- Practical life skill that kids take with them
- state and federal recommendations
- Empowers individuals



Source Documents and Studies



Department of Homeland Security
Department of Justice
U.S. Secret Service
Federal Bureau of Investigation
New York City Counter Terrorism Task Force
South Central Terrorism Task Force, PA
PA State Police
Department of Education
PA Department of Education
International Chiefs of Police Association





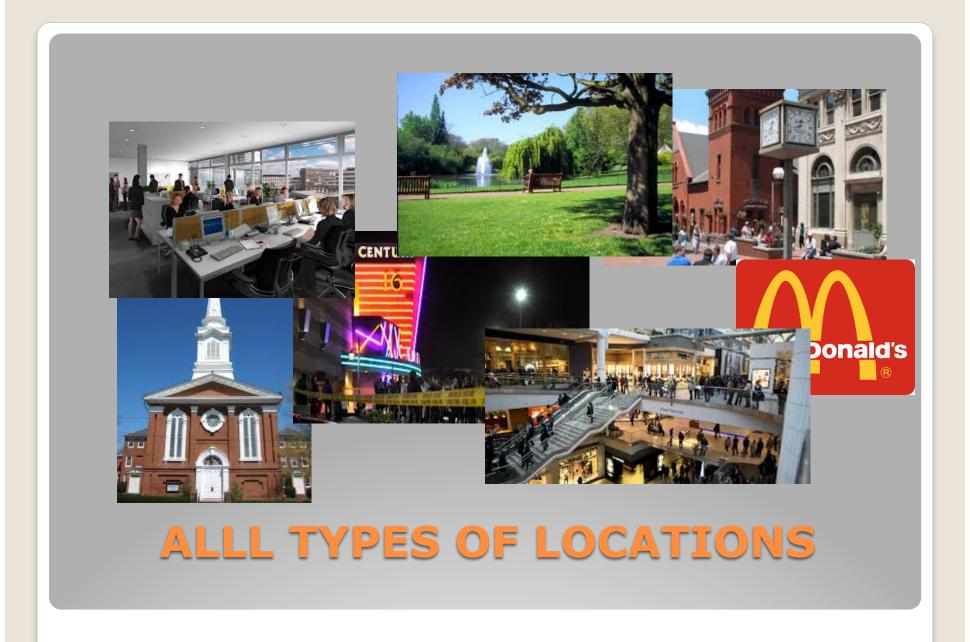




Where does PA stack compared to the other 49 states when it comes to school shootings?



CALIFORNIA, TEXAS, PENNSYLVANIA



- Nearly 2 million American workers report being victims of some type of workplace violence each year.
- It is estimated that at least 40% of workplace violence may go unreported.
- Of 4,547 reported workplace fatalities in reporting year 2010, 506 were workplace homicides.

WORK



- Primary grades discussion held at classroom level
- Secondary grades presented in assembly with classroom follow-up



Preparing Children

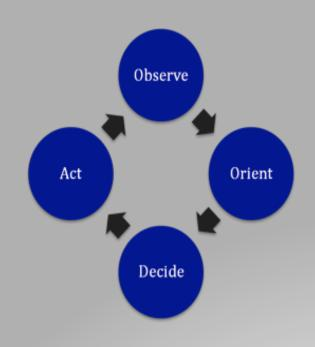


It starts with situational awareness

Taking time to understand your surroundings. Learning to trust your "gut" and sense of fear.



OODA LOOP (Observe, Orient, Decide, Act)



Action Beats Reaction

- Hotel illustration
- Situational Awareness is healthy
- Paranoia is unhealthy





PROPER BALANCE



RUN HIDE FIGHT



"So what do we naturally want to do?"

- Escape....Get to a safe place
- Enhance.....Your location...
 build a safe place





Three Strategies to Help You Stay ALIVE

STRATEGY #1 Escape

- Escape to a safe place
- Assess Your Situation-OODA Loop
- Move NOW- Distance makes a difference
- Call 911 as Soon as Possible



DISTANCE DEMONSTRATION DISTRACTION DEMONSTRATION









Strategy #2: Enhance

- Make a safe place
- Improvised secondary locking devices
- barricade
- Prepare to engage
- Seek escape route to safety



Improvised Secondary locking devises

- Coat hangar
- Belt
- Computer cord
- Several ear bud wires
- Wire Ties
- Extension Cord
- Backpack Straps














Strategy #3: Engage

- Ultimate goal- Engage so you can DISENGAGE
- Not fighting
- Not apprehending
- Escape the area
- Escape to a safe place





How Hard To Hit These Targets?





"So how does this life skill work at school?"



"Evil doesn't call ahead... it just shows up"



NORRIS HALL

No class

Killed- 10 Wounded-2

Room 210-0 Room 206-14 Room 204-19 Killed-2 Wounded-3

Room 200-0 No Class

Hallway-1 killed

Office-0

Killed-12 Wounded-6

Room 211-19 Room 207-13 Killed-5 Wounded-6

Room 205-12 Killed-0 Wounded-0

NORRIS HALL-28 killed- sat on floor, 2 killed took action

Jumped out window Room 206-14 Room 200-0 Room 210-0 Room 204-19 No Class Killed- 10 No class Killed-2 Wounded-2 Wounded-3 Hallway-1 killed Room 207-13 Room Office-0 Room 211-19 Killed-5 205-12 Killed-12 Wounded-6 Killed-0 Wounded-6 Wounded-0 Barricade after 1st attach Immediate barricade

Data from Chapter 8, Virginia Governor's Report on Virginia Tech

SCHOOL SHOOTER FACTS

Fact: Incidents last 6-10 minutes on average

Fact: Often Justice Seeker

Fact: Most of the killing is done prior to police arrival

Fact: Most school incidents end in suicide

Fact: Most incidents are premeditated

Fact: Typically bullying generally not a factor

Fact: Most school violent intruders are from within the school community and know about current plans and building lay out

Lessons Learned?

- Do Something Other Than Lock the Door and Sit on the Floor
- People on the move are less likely to be hurt than those who stay

Traditional Lock Down



When The Police Arrive...

- Arms raised, open hands
- Do not run at officers
- LISTEN to their instructions



